DIVORCE









Gwen M. Neal Attorney at Law LLC gmnLaw@GwenMNeal.com www.GwenMNeal.com

190 East Pioneer Avenue, Homer, AK 99603

Phone: (907) 235-8228 Fax: (866) 961-6317



Delivering Resolution and Peace of Mind



wen M. Neal, Attorney at Law, LLC, helps clients transition to their next phase of life with stability and direction. Gwen M. Neal, well known as "Aurora," has represented many clients in divorce mediation and resolution conferences, resulting in successful custody and property division agreements. Ms. Neal has developed high-functioning negotiation strategies and skills by dealing with tough people in high-stakes situations.

Likewise, Aurora recognizes that not all cases get resolved. In litigation, Aurora is knowledgeable and experienced at arguing and protecting your rights.

Truthful and Trustworthy

Having personally experienced divorce, Aurora understands and demonstrates genuine care for her clients' well-being. The less stress clients experience, the better they can think. With Ms. Neal as a buffer, you need not be on the frontlines of your divorce. Aurora is committed to listening and working together with you. You can be confident that your case is in capable hands and that you will be vigorously represented.

Legal Counsel, Not Just Representation

Aurora Gwen Neal will share her knowledge of the divorce process and your rights under the law with attention to detail. Prepared for the inherent emotional charge in divorce and custody cases, she will utilize her diplomacy skills, essential to mediation and litigation. Gwen offers confident and competent counsel and efficient crisis management during your divorce.

Putting Children First

Gwen places high value on protecting children's positive sense of self during their parents' divorce. Issues in your divorce will first be considered through your children's eyes. As a former teacher and mother of four, including two step-children, a son adopted from India, and a foster-daughter, Gwen acquired valuable experience that provides a back-drop for her work in custody and divorce cases, ensuring that your children's best interests are considered every step of the way.

More Than Just a Divorce Attorney

Much of what makes a lawyer successful wasn't taught in law school. Ms. Neal brings over 30 years of experience in education and business to her law practice. Ms. Neal offers additional insight to her clients through accumulated wisdom and life experience. Her office is a welcoming, calm, and comfortable environment in which to confidentially discuss the dynamics of your case. Aurora Gwen Neal provides high quality representation, delivered with courtesy and respect.

Ms. Neal provides Pro Bono services through the Alaska Network on Domestic Violence and Sexual Assault. Ms. Neal is a member of the American Bar Association and its Family Law Section, the Alaska Bar Association and its Family Law Section and Executive Committee, the Kenai Peninsula Bar Association, and the Homer-Kachemak Bay Rotary Club and its Youth Committee.

Gwen M. Neal, Attorney at Law LLC 190 East Pioneer Avenue, Homer, AK 99603 Phone: (907) 235-8228

Fax: (866) 961-6317 gmnLaw@GwenMNeal.com www.GwenMNeal.com

Linked in

Offering legal representation in Homer, Anchor Point, the Kenai Peninsula, Anchorage, Western and Rural Alaska.



Divorce is more than a major legal process; it's a challenging time of transition that can negatively impact all areas of your life: emotional, psychological, parental, financial, your physical health, and more.

In this Divorce Guide you'll find articles and resources to help you and your family through this transformational process, and it's our hope that these resources can help you move forward as smoothly as possible.





4 Why You Need a Divorce Lawyer

If your divorce is onmplicated, contested or involves children, using a lawyer could be in your best interest.

Your Parting Words

Ways to tell your spouse that your marriage is over.

10 Detrimental Misconceptions about What Really Happens in Court

Take some advice from this judge on what not to do.

An Interview with Judge Lowrance

Find out three myths about divorce.

10 Selecting Your Professional Divorce Team

How to get the best possible advisors to help you with your divorce.

13 Understanding the Divorce Process

A guide to the legal process of divorce.

16 How to Work with Your Divorce Lawyer

Keep your legal fees down and get the best outcome.

18 A look at Property Issues in Divorce

Learn what and how to divide your assets with your spouse.

22 The Key to a Financially Successful Divorce: PREPARATION!

Secure your financial future by taking the right steps now.

24 Divorce and Debt

Free yourself from debts that are not yours and create a new financial identity.

26 Breaking the News to Your Kids

How, what, and when to tell the children about your divorce.

28 15 Things You Must Do as a Co-Parent

Co-parents should seek to act in the best interest of their children.

30 5 Ways to Keep Children Out of Conflict During Your Divorce

Avoid exposing your children to your personal conflict.

32 Minimizing the Damage

A good divorce recovery program is invaluable for your healing.

34 Join Your Divorce Community

Online support from others who are separated or divorced.

This Guide is published by Divorce Marketing Group. Copyright by Divorce Marketing Group. ALL RIGHTS RESERVED. Any use of materials from this Guide, including reproduction, modification, distribution or republication, without the prior written consent of Divorce Marketing Group is strictly prohibited.



Reduce Your Chances of Getting Your Desired Result

In court, self-represented people are not given any special treatment; judges hold you to the same standards as the lawyer you are facing off against. Judges are patient people, but if you do not know the law, or what documents are required, or what to do next, you can make them work longer and harder then they need to. The more annoyed a judge is, the less sympathetic they will be.

Family lawyers are experts in knowing what to say to make their case seem more reasonable than yours. It is unlikely that you will be prepared to face the full process and your spouse's lawyer by yourself. You can jeopardize your entire case by saying or doing one wrong thing.

An Emotional Decision is Often the Worst One

Divorce is an extremely emotional time for everyone. You may experience sadness, betrayal, fear, depression, rage, and many other feelings all wrapped together in one confusing package. This level of emotional involvement in a case will skew your judgement. Depending on where you stand with your soon-to-be ex-spouse you may not be able to work productively with the other side to resolve important matters; your ability to see past the trial and plan for the future may be inhibited. As an objective third party, a family lawyer can keep a clear, level head and separate themselves from the emotional side of the case in order to work towards the best resolution for everyone involved. Throughout the divorce process a lawyer can remind you to keep your emotions in check and even introduce you to other professionals who can help you channel your emotions into positive strategies.

One of the most helpful pieces of information a lawyer can provide is letting you know when you are being unreasonable or are asking for something that is not likely to happen without a long drawn-out court battle. Without their guidance, you may only see your own side of the argument, and might even push it too far. When emotions are running high it is easy to say or do things that may come off as aggressive or vindictive. Having a lawyer is like having a buffer between you and the other side, allowing you to make sound decisions instead of letting your feelings get in the way.

A Lawver Will Offer Many **Viable Options**

A family lawyer can calmly and effectively evaluate everyone's position and the range of possible results and outcomes. Based on their experience with the judge and other cases, they will be able to offer many options and give you a variety of choices that they know are acceptable within the law. If you and your spouse represent yourselves you may agree on items that the judge will reject. When that happens, you are causing more work and more delay for yourself, your spouse, the judge, and the court system.

A lawyer will help you take up a strong, reasonable position and let you know when to settle, walk away, or fight for what is rightfully yours. Lawyers are also able to resolve matters much more quickly than if you selfrepresent, as they are experts on the law, the court procedures, and how to properly achieve a final resolution that can be upheld.

A Lawyer Will Guide You through the Crucial Paperwork

Going through a divorce may seem like a never-ending sea of documents that need to be filled out. While they may be tedious, many of these documents are very important as judges will rely heavily on them to decide the outcome of your case; some of them will also be the judge's first impression of you. Using the wrong tone on a single form could result in the judge perceiving you

as combative, hateful, or uninterested. Leave something out by mistake and the other side can accuse you of trying to hide information, which will greatly hurt your case. A family lawyer knows how to fill out these documents properly and persuasively in a way that will cause the judge to be sympathetic with your side of the argument. Judges have expectations of how documents will be filed and how things are done in court, and a good lawyer knows how to cater to their individual preferences, which in turn will strengthen your case. Today, many cases are bogged down in the court system due to incomplete work presented by do-it-yourself divorcees.

A Lawyer Will Focus on the Big **Picture**

While you may be solely focused on "winning" the divorce, a family lawyer will concentrate on getting quick results that will satisfy everyone going forward instead. Lawyers often ask themselves, "Is this a good deal that will last?" The last thing anybody wants is to be fighting over the same thing months or even years down the line. Cost is also a big concern in a divorce. Family lawyers represent one person, not big corporations who have unlimited money to throw into a case, so they know cost is important. A good divorce lawyer strives to settle cases quickly, which saves you money. They can implement strategies to get you the best possible result at the lowest possible cost. By helping achieve resolutions quickly, a family lawyer will help close a chapter in your life and allow you to move on. Dragging out the divorce process by representing yourself will only make the split tougher.

A Lawyer is a Professional **Negotiator**

Choosing to represent yourself in court leaves you with little chance against an experienced lawyer who handles divorce cases for a living. It is

.../CONTINUED ON 34

consideringdivorce

YOUR PARTING WORDS:

How to Break the News Responsibly



By Susan Allison

This Divorce Expert and Counselor shares some wise advice on how to tell your spouse that your marriage is over, and it's time to move on.

elling your mate you want a separation or divorce is the moment of truth, and every individual I interviewed remembers precise details about this instant. In my case, we were vacationing in Lake Tahoe when I told my husband. We sat looking at clear blue water, at our kayak tied to the dock, and ducks bobbing on the surface. And then I broke the stillness by saying, "I think we should separate for awhile and see what happens. I need my space to find out who I am and what I want. I need to leave when we get back home." I said a few other things, to make it sound less final, less threatening, and hurtful. As I spoke, I felt strong and exhilarated to finally be saying these words. I felt terrified as well.

Candace, now divorced for seven years, says of her leaving speech: "I felt mixed emotions when I said to Lenny, 'I'm leaving and taking the children with me,' because I still loved him; I still love him to this day. But for three years I tried to get him to come to therapy with me. I tried to get him into rehab for his addictions, but he would not go. He wouldn't look at his part. I feel I did everything to try to make my marriage work. Finally, I had to get out of there. Right before I left I had a dream or vision that said I was going to die if I did not leave. I left to save my life in a way." Ironically, Candace is now a therapist who works with people with addictions. As a therapist, her advice to those who are preparing to leave a marriage is, "Be honest. Tell the truth as long as you are safe to do so. Say: 'I'm leaving. This is what I need to do for me. I think it is the best thing for both of us at this time."

Words You Can Use

Depending on whether you are preparing to leave, wanting a trial separation, or a divorce, your choice dictates the degree of finality in your words. The following scripts make this progression clear:

1. Prepare to leave

"I've been thinking a great deal about our relationship and I think it might be best to separate for awhile. I don't have any timeline in mind. but I'd like to talk about it."

"Our relationship doesn't seem to be improving. We've tried a lot of things, we have been talking more, and I'm not sure it's better. What do you think about a separation?"

In an ideal situation, both parties are open and agreeable, very adult and willing to listen calmly. In a more realistic scene, one person is dissatisfied, and the other thinks things are fine, or is less invested in change occurring. It can be scary to tell your husband or wife that you have been thinking about leaving. This is why it's good to write in your journal, talk with someone, and do some planning, before communicating with your partner.

2. Begin a Trial Separation

"I need some time and space to sort out my feelings about our relationship. I can't seem to get this perspective while we're living together. I just feel more confused. Maybe if we live separately for awhile, we can get centered, continue to go to therapy, and be able to sort things out."

"For now, I think the best thing is to separate. It's just not working while we live together. Maybe some time apart will help each of us sort out our feelings and what we want."

"Living together right now is just not working. We don't seem to have the perspective or ability to understand the problem or each other. It might be best if we live separately right now."

How you say this depends on the desired outcome. Do you want the separation in order to eventually reconcile, or is the separation a stepping stone to divorce? You may not know the answer at this point. Some couples begin a separation in order to gain useful tools to negotiate reconciliation. Others buy time with a trial separation because it's too hard emotionally or financially to file for divorce immediately. They are taking the first step towards dissolution. You just need to take one step at a time, consciously choosing from a place of inner truth.

3. File for Divorce

"I want a divorce." This phrase has been used by millions of people, at times at the height of an argument, at others after months or even years of work on the marriage.

If your spouse has asked you for a

divorce, and the two of you have not communicated, have not talked with a counselor, have not tried some of the other options such as an in-house separation, then suggest to your husband or wife that it is premature. If your spouse will not negotiate and insists on leaving and filing for divorce, there isn't much you can do to change his or her mind. You can ask for a trial separation, for time to try to re-negotiate, but you can't change anyone. Jessie, separated from her husband Mel after four years of marriage, is in this situation. Mel will not return her calls, and when she finally reached him recently, he said, "I don't want to be with you. I want a divorce."

If, on the other hand, you are the person who wants the divorce, and you are certain that this is what you need to do, then you can say something like: "We have exhausted every option. We have tried to make this marriage work, but I don't see any other choice but to divorce."

Striving for "Right Relations"

As a free individual, you have the option to do whatever you want. You don't have to be conscious. You don't have to explore all options. You can just say you want a divorce. My belief, however, is that as human beings we have a higher consciousness: we have choices, and every action has a corresponding reaction. If we want "right relations" with others, then we need to think carefully about our choices, and strive to harm no one in the process. I believe we should attempt to be conscious every moment, for the choices we make in the present will affect our lives in the future.

Part of my reason for writing about "right relations" is that I did not always behave responsibly during my divorce, and it has taken a few

.../CONTINUED ON 33

gettingreadyforcourt

10 Detrimental Misconceptions about What Really Happens in Court



reparing for trial requires superhuman strength. Many people try to simultaneously mobilize sufficient reserves of the required negative emotion while trying to remain on a moral high ground. An angry confrontation between both parties can alter the course of negotiations and, with the flick of a switch, lead a couple into the start of a nasty divorce.

When you find yourself at the end of your marital journey it can be excruciating to witness the brutality in the spouse you once loved, not to mention getting a glimpse of your own brutal nature. You may have shocked yourself with how easily, and even candidly, you revealed your spouse's personal secrets to your lawyer, and then published those private embarrassments in a public court record. There are rare exceptions, but the fact that you are in court means you've likely aligned yourself with negative and often erroneous assumptions.

Here is a list of the ten most detrimental misconceptions about what really happens in court:

- 1. Destruction of your spouse is an acceptable means for getting what you need.
- 2. Your goals can be accomlished and sure victory attained by putting on a good
- 3. Once you ignite a match in the courtroom, you can control the direction and intensity of the flames.
- 4. Your lawyer will understand and execute your goals and desires in a way that satisfies your sensitivities and
- 5. Your concept of fairness will approximate that of the judge's. There is a clear-cut, nondiscretionary standard of

- justice that is not dependent upon the judge's values.
- 6. Your habitual negative thought patterns, fueled by well-developed propaganda to "create the enemy" will cease once the trial is over.
- 7. It is your spouse's fault you are at trial.
- 8. The judge wields a wand, not a gavel, and can magically solve your problems, in spite of how much damage has been done to the family.
- 9. The court process will not hurt you, because you are invulnerable. Whatever pain you feel will go away when the trial ends.
- 10. Your lawyer can be vicious to your spouse because that is your lawyer's conduct, not your own. People who are abusively cross-examined in court never hold it against their spouse.

Too often, many people end up in trial because they can't tolerate any more negotiations. You think you are at the end of your collective ability to problem-solve. But that is not true. You may not really be at a stalemate; you may just have stale negotiations.



This article has been excerpted and adapted with permission from the book The Good Karma Divorce which was written by Judge Lowrance (HarperCollins). Judge Lowrance spent 20

years as a domestic relations lawyer prior to becoming a domestic relations judge in the Circuit Court of Cook County, Illinois in 1995. She has been a guest on Good Morning America, the CBS Morning Show, CNN, ABC and other shows. She also appeared, produced and hosted radio shows and is a regular guest lecturer.



he following is an excerpt of an interview that our Publisher, Dan Couvrette, had with Judge Michele Lowrance.

Tell us about the three myths about divorce and what inspired you to write the book The Good Karma Divorce?

Well, I've been sitting on divorce court as a judge for years. Prior to that, I was a lawyer for 20 years. It became very clear to me over time that people had three myths about the divorcing process that ended up being very damaging to them:

- 1. The first myth is that children of divorce are resilient. That myth creates the failure in parents to take adequate precautions.
- 2. The second myth is that your emotions won't hurt you and that you'll just get over it in time.
- 3. The third myth is that ultimately the court system will save you no matter what happens in your case.

The reliance on any of those three myths causes people to hurt themselves.

Let me start with the first one, the resiliency of children. People stand in front of me and say, "I love my children. I would never do anything to hurt them." And yet their behavior is not in concert with their heart's intentions. There is a different kind of parenting, upgraded parenting skills, to protect children, and the failure to do that has caused 50% of the children of divorce

to never want to get married, and two thirds of them don't want to have children. That's really problematic.

The other is that people give up all their power to lawyers and even to the court system and to people like me, thinking that that's where their healing is going to take place. The courts are not built to house these emotions, and lawyers are not trained to reduce this kind of suffering. The problem is that divorcing people expect relief far beyond what the legal realm can provide, and then end up feeling powerless and unprotected.

Is there anything you can tell us about feeling like the victim?

I'm going say that we all want to feel like the victim when we're going through a divorce, because we get so much compassion. First we tell a story to our friends, then our family, then our lawyer, and all of a sudden it seems to have a tremendous payoff. It's completely understandable, but ultimately being a victim means that the other person has power over you, and you have to try and avoid them because you're afraid of what emotions they're going to evoke in you.

It's better not to be a victim and keep your own power. Thinking of yourself as a victim is the single most disempowering thing you can do, and we all have our storylines that we create in the divorce. You can't learn when you have a storyline. There is much that we have

responsibility for, and yet we don't want to take responsibility. It's so much easier to be the victim, which means soon you're a victim to them, then you're a victim to the court system, then you're a victim to your lawyer, then you're a victim to the world. It's very dangerous because it has a very adhesive quality.

What does karma mean to you in the context of divorce?

It means many things. The most important thing karma means is opportunity, and the opportunity to take a different path. That opportunity is afforded to you when you're going through a divorce on a daily basis, maybe even an hourly basis, to pick an action or a thought and whatever action or thought you pick is how your life is ultimately going to turn out.

To read the entire interview, please visit our website at www.divorcemag .com/good_karma_divorce.html.

Another Related Article

Observe Courtroom Etiquette

The courtroom is likely to feel like a foreign place, with rules of behavior all its own. Learning the etiquette in advance will help ease your worries about making a gaffe.

www.divorcemag.com/articles/ Divorce_Law/courtroom-etiquettefamily-law.html

divorcelawyers

How to get the best possible advisors during your divorce

Selecting Your Professional Divorce Team

By Diana Shepherd, edited by Josh D. Simon

ivorce is a complex process that affects just about every aspect of your life: financial, emotional, physical and legal. Unless you've been married for only a short time and have no property, assets, or children, you'll probably need the advice of more than one divorce professional to help smooth the road ahead of you. You will need expert services from one, some, or all of the following professionals: lawyer, mediator, accountant, divorce financial specialist and therapist. While each of these professionals can help you through a challenging transition period, finding the right ones can be stressful.

Here's a guide to help you choose the best possible advisors to support you with your divorce. At the end of this article, you'll also find a list of useful questions to ask these professionals when you interview them.

Selecting a Divorce Lawyer

Choosing a lawyer may be the most important decision you will make during your divorce. As in any profession, there are good lawyers and bad lawyers. It's up to you to do your homework and to ask the right questions to determine which group your lawyer belongs to (a list of questions to ask a potential lawyer is provided at the end of this article). Look for a lawyer who:

- **Practices family law.** A lawyer who specializes in taxation isn't going to be much help to you.
- **Has experience.** Make sure your lawyer has practiced family law for a while, and find out if they have

- written books or lectured/mentored other family lawyers.
- Is a skilled negotiator. If your case can be settled without a protracted court battle, you'll probably save a great deal of time, stress, and money.
- **Is firm.** If you end up going to court, you don't want your lawyer to crumble at the first obstacle.
- Is reasonable. You want someone who'll advise you to settle if the offer is fair, and not have the case drag on to satisfy the need to win.
- Is not in conflict with your best interests. Do not share a lawyer with your spouse, or hire your spouse's best friend (even if this person is a friend of yours, too), business partner, or any member of your spouse's family to represent you even if you're on good terms



with them. Aside from the obvious conflict of interest, you'll likely create enemies and spark a family feud before your divorce settles.

Selecting a Divorce Mediator

With mediation, you, your spouse and a third-party mediator work together to negotiate how to live successful lives apart. Mediation can save time and money, and is usually less emotionally damaging than a full-blown court battle. Together, you and your spouse work out an agreement you can both live with from the same side of the mediation table, rather than opposing sides of the courtroom.

Mediation is not an option in all divorce cases. However, when both parties are willing to look at the issues instead of the emotions that cloud the issues, mediation is worth a try. Statistics show that when a case is negotiated through a mediator, the parties tend to stay out of court in the future. Another benefit of a mediated settlement is that you and your spouse will learn powerful new communication techniques, which is particularly important if you have children or share business interests.

Mediation doesn't normally eliminate the need for a lawyer, and your lawyer will have to approve any agreements made by you and your spouse before they become legally binding. However, the mediation process can speed up negotiations because you and your spouse communicate directly instead of through a "broken telephone" chain from your spouse, to your spouse's lawyer, to your lawyer, and then finally to you. Many family law practitioners are also trained mediators, and so finding a mediator may simply be a question of asking your lawyer about his or her qualifications.

Selecting an Accountant

A Certified Public Accountant (CPA) can handle many of the financial matters of your case. His or her responsibility is to calculate you and your spouse's net worth, and to produce fig-

It is up to you to do your homework and to ask the right **auestions** to determine who is right for you.

ures that are agreeable to both you and the courts. There are a number of different accreditations given to accountants, and you'll find these designations after their name. Wading through the differences between someone who is a CFE (Certified Fraud Examiner) or a BCFE (Board Certified Forensic Examiner), or a member of the ASA (American Society of Appraisers), or a member of NACVA, (National Association of Certified Valuation Accreditation) may seem a daunting task, but by doing a little research, you'll come to understand what you need to know. If you think your spouse is hiding assets, a forensic accountant could be helpful. If you and/or your spouse own your own one or multiple businesses, a business valuator will be important to value company assets and company goodwill.

You could ask to be introduced to an accountant through your lawyer. These two members of your divorce team may have to work in tandem from time to time, so it's beneficial to find someone with whom your lawyer is familiar. You can also ask your personal accountant (if you have one) to suggest someone who has a matrimonial background, but be sure to check his/her prior experience.

Selecting a Divorce Financial Specialist

When your marriage has dissolved, and even during the divorce process itself, you may want to employ a financial expert who has been specially trained in issues that pertain to separation and divorce.

Certified Divorce Financial Analysts (CDFATM) tend to be financial planners or accountants who have completed the Institute of Divorce Financial Analyst's training. Equipped with the specific training on handling divorce cases, a CDFATM can analyze settlements in the context of your long-term financial situation and inform you of the ones that appear fair and equitable on the surface, but will not stand the test of time. A CDFATM can also reduce future uncertainty by forecasting the financial impact of alternative settlement proposals. For instance, a CDFATM can tell you what the financial consequences will be of keeping your home instead of selling it. A CDFATM can work with your lawyer and provide the financial data required to support your case.

Additionally, a CDFATM can help you with budgeting, or assist with tax, estate, or retirement planning. He or she will help you organize your financial future by proposing a personalized plan with a time horizon, and a solid investment strategy to help you move towards financial stability after your divorce.

You'll also need valuations or other paperwork detailing property owned by you and your spouse (together or separately), and everything else from the contents of a safety deposit box to the cars. And while you'll be dealing mainly with "big ticket items," if something is very important to you, make sure it's on your list. If a business is involved, brokerage statements or corporate minute books will also be required.

Basically, your accountant or divorce financial specialist needs to see any major paperwork that involves the transaction of money for both you and your spouse.

Selecting a Therapist

A therapist can help you deal with the various emotions that could get in the way of negotiating a divorce settlement. During your separation, you may experience grief, anger or depression. Also, until you achieve an "emotional divorce," you won't truly be free to create a fulfilling new life. A qualified therapist can help you work through the issues that are holding you back and keeping you stuck in the past.

However, the process of finding the right therapist can be a frustrating one. Anyone can call him or herself a "therapist" regardless of background or training, so do your due diligence to find someone competent. A therapist with an "MD" after his/her name is a psychiatrist; one with a "Ph.D." is a psychologist. If you see the letters "MSW," it means this person has a master's degree in social work, while an "LCSW" is a Licensed Clinical Social Worker. If possible, choose a therapist who specializes in marriage and divorce.

Setting realistic limits and goals is an important part of the therapist's services. Good therapists are willing to listen, but they don't always have to agree with you. A good therapist will encourage questions that indicate you're interested in your own recovery. As you glance around the therapist's office, try to imagine yourself coming here every week for several months.

Remember, it can take three to five sessions before you have a clear idea of whether this therapist is the right one for you. However, if after this period you don't feel right about the relationship, then trust your inner voice, thank the therapist for his/her time, and interview the next candidate.

What to Ask Your Prospective Lawyer

- What percentage of your cases go to trial? (You may want to choose a lawyer with a low percentage here: a good negotiator who can settle your case without a long, expensive court battle. A good trial lawyer may be necessary if every indication is that nothing could possibly be settled outside of a courtroom.)
- Are you willing and able to go to court if this case can't be settled any other way?

- Who will be handling my case: you, an associate, or a combination of senior and junior lawyers and paralegals?
- Should I consider alternative dispute resolutions, such as mediation?

What to Ask Your Prospective Accountant, Financial Advisor, Mediator, and Therapist

When you first meet the divorce professional you may hire, you should be prepared with some well thought-out questions. Here are some suggestions of what to ask:

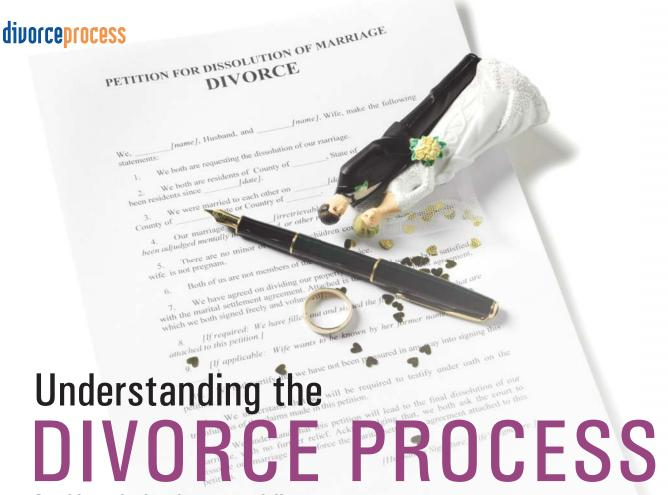
- What is your training, experience, credentials and affiliations?
- How long have you been working in this field?
- Do you serve divorcing people exclusively? If not, what percentage of your work involves divorcing people?
- How much direct experience do you have dealing with cases like mine? (This is an especially important question if there are aspects that make your divorce unique.)
- How many times have you been to court? These professionals may be testifying on your behalf, so you want someone who has experience in the courtroom. If possible, find out how these cases turned out.
- Have you worked with many family lawyers? Ask for a few references, and call them.
- What is your approach? Do you have any biases? (We all have certain viewpoints, which cloud our judgment, and professionals are not exempt. If you have children, you should ask if this professional has any strong views about the role of mothers or fathers, or about the care of children.)
- Will you keep our communications confidential? Can I call you between scheduled meetings? If so, do you charge for these calls?
- Do you require a retainer, and if so, what is it? Is this fee refundable? What is your hourly fee? What are your payment terms?

- Approximately how much will your services cost? (The professional will only be able to provide an estimate based on the information you provide and your realistic estimation of how amicable you and you spouse are. If you think your case is extremely simple, but your spouse's lawyer buries your lawyer in paperwork, you can expect your costs to increase.)
- What do you think the outcome will be? (Remember, you're looking for truthfulness here, not to be told a happy story.)
- If your spouse has retained professionals of his or her own (and you know who they are), ask if they are familiar with any of them.
- How long will this process take? (Again, the answer will be an approximation.)
- What are my rights and obligations during this process?
- What are your hours? Do you work any evenings or weekends?
- How accessible is your office (close to parking, public transport; wheel-chair accessible; etc.)? Is it located in a safe neighborhood?
- What happens next? Do I need to do anything? And when will I hear from you?

Indeed, the path of divorce is typically a challenging one on many levels. The decisions you make now will affect your long-term future, and that of your children. By using the guidance and questions above to choose the right professionals, you'll not only make your divorce easier, less expensive, and less stressful — you'll also empower yourself to successfully start your new life after divorce.

Diana Shepherd is the former Editorial Director of Divorce Magazine. Josh D. Simon is a writer for Divorce Magazine.

For more articles on working with your divorce lawyers, visit www.divorcemag.com/articles/ Divorce Lawyers.



A guide to the legal process of divorce. By Jeffrey Cottrill, edited by Josh D. Simon

two divorces are exactly alike. Every marital breakup has its own unique legal, financial, and/or parenting issues, which require their own resolution strategies. However, every divorce undergoes the same general journey from initiation to closure. Whether you and your spouse make this journey slowly or quickly, expensively or inexpensively, stressfully or peacefully is up to you, but the destination is always the same: from shared to separate lives.

Here's a basic primer of how the divorce process works in the United States and Canada. Bear in mind that you need to speak to a family lawyer to discover how the options vary in your state or province, as well as how the details and circumstances of your situation may affect the process.

Temporary Orders and Filing Divorce Papers

One of the first things you and your spouse have to do after you separate is to get a "temporary order" or agreement. This is extremely important, because it could set the precedent for your final divorce settlement. A temporary order/ agreement establishes quick decisions about the children, property, bank accounts, and other issues that may be important between the separation and the final outcome. For example, if one spouse moves out of the home and the other has no income, how will the latter feed the kids and pay the bills? Get more information about temporary orders, by visiting www.divorcemag.com/articles/ Financial_Planning/getting_prepared_ temp orders.html.

You should hire a divorce lawyer and/or mediator, and financial advisor, as soon as possible. You'll set your temporary order/agreement in a brief, relatively informal hearing before a judge — so prepare a complete list of what you want to request. The items you can request include: temporary custody and visitation arrangements; a restraining order so your spouse won't contact you; child or spousal support; and/or who gets the car and house.

Next, you or your spouse will file a petition, application, or complaint for divorce with your local family court. The person who files ("the plaintiff") serves a summons upon the other spouse, stating that they want a divorce and what they are seeking in terms of property, child custody, support, etc. The other spouse ("the defendant")

Consult all the necessary divorce professionals to make your divorce as quick and painless as possible.

must answer the summons and, if they wish, can make their own claim.

Check DivorceMagazine.com for information on the grounds for divorce in your state or province. Most states and all Canadian provinces are "no fault" jurisdictions, so you don't have to justify filing for divorce by accusing your spouse of wrongdoing.

Collecting Information and Discovery

Once you have hired your divorce lawyer, you must gather all relevant information for your lawyer's perusal:

- Full names, addresses, phone numbers, and Social Security or Social Insurance numbers for you, your spouse, and your children
- The date of marriage, date of cohabitation, county or region where the wedding occurred, the wife's maiden name, and any information about prior marriages of either spouse (including the names and prior names of ex-spouses)
- A copy of your premarital agreement (or other domestic contract) and information about any prior legal proceedings, separations, or marital counseling during the marriage
- All available financial data, including: income-tax returns from
 the past several years; a recent pay
 slip; the major assets and liabilities
 of both you and your spouse; budget worksheets; insurance policies;
 credit-card statements; wills; and
 any credit or mortgage applications.

Unless you create a separation agreement, your lawyer will use this as a starting point for the discovery process. Your lawyer needs as much specific information about the marriage as possible in order to work out the financial and children's issues fairly.

Most of discovery involves financial matters, for which your lawyer needs specific, accurate details. From the value of items you bought during the marriage to stocks, pensions, and revenue from a business, you and your divorce professionals (e.g. lawyers, mediators, financial planners, accountants, appraisers, etc.) have to retrieve documentation of every dollar value — including that of premarital assets. For articles on preparing for a deposition and separation agreement, visit www.divorcemag.com/articles/Divorce_Settlement_Preparation.

Contested vs. Uncontested Divorce

There are two general types of divorce. If you and your spouse can not agree on the divorce terms - or if one of you doesn't want the divorce - it's a contested divorce, and a judge will decide the outcome if you can't come to an agreement on your own. In an uncontested divorce, both of you agree on how to divide your assets and debts, who gets custody and pays child support, and whether one spouse needs to pay spousal support to the other. Obviously, an uncontested divorce will be faster and simpler. But even a divorce that starts with major disagreements can be worked out if you choose to make it that way, and the majority of cases do settle.

If you're in the United States, ask your lawyer if you're eligible for a "summary" divorce. This is a simpler and faster divorce process which involves less paperwork, fewer court appearances, and less time in negotiation. However, this will only work if your marriage was relatively short and if you have no children, little property, and no intention to seek spousal support. In Canada, the closest would be an uncontested divorce or a joint application.



If you need to readjust certain arrangements during the divorce process - such as custody, visitation, or support — you can initiate this by filing a motion with the court. Next, a short hearing takes place in which the lawyers representing you and your spouse present their cases before the judge. In most cases, only the lawyers are permitted to speak. However, if you are going the Do-It-Yourself route in your divorce (a path that's only recommended for very simple divorce cases), you will be able to represent yourself in this hearing. Once the judge makes a decision on the matter, the regular process continues as before.

Litigation or Negotiation?

If your divorce is contested, you and your spouse must decide how to resolve your divorce. Will you fight it out through adversarial litigation, or can you set aside personal feelings long enough to negotiate outside of court? If you want to avoid the "divorce from hell", Alternative Dispute Resolution (ADR) methods, such as arbitration, mediation, and Collaborative Divorce, have become popular means of settling divorce in a cooperative environment with reduced stress and expense. Some states and provinces have made mediation compulsory in the divorce process.

Talk to your lawyer (and to your spouse) about the different options. For more information on divorce mediation, please go to www.divorcemag.com/articles/Mediation. For information on Collaborative Divorce, please go to

www.divorcemag.com/articles/ Collaborative Law.

Trial

If you and your spouse just can't agree, then your case goes to trial. Divorce trials can take many months or even years, and they're never pleasant.

Generally, you and your spouse each tell your respective side of the story before the judge or a jury depending on your state law. You take the stand, and your own lawyer asks you questions that prompt you to explain your side and then your spouse's lawyer has the option of cross-examining you or challenging the validity of your perspective. The same goes for both sides' witnesses (both personal and professional): each of you dukes it out through conflicting testimony and attempts to make your respective case look more believable. Finally, the judge or the jurors who only know you through what they have seen in court — weigh all the evidence and make all the final decisions.

The Issues

Money and property:

Who gets what? What items and accounts legitimately belong to you? Who should keep the marital home? Who gets which car? How about the cottage? The family business? The pets?

Many states classify property owned by the spouses as "marital" or "separate" — the latter meaning that the property belonged to one spouse before marriage or was a gift to one spouse. The goal of property division is "equitable distribution" meaning an even division of assets and debts. If you negotiate asset division with your spouse directly, be clear about which items are high priorities to you and which ones you would be willing to let go.

The more financially complicated your divorce, the longer this will take, and you'll likely need an accountant, a business valuator, a Certified Divorce Financial Analyst, a Financial Divorce Specialist, or a financial planner to make sense of all the assets involved. For more helpful articles, go to www.divorcemag. com/articles/Financial Planning.

Child and spousal support:

Often referred to as "alimony" or "maintenance," spousal support is a monthly amount of money that a financially advantaged divorcee can be ordered (or agree) to pay their exspouse, to help maintain a lifestyle to which the latter has become accustomed. Ask your lawyer whether you're eligible for spousal support — and if so, don't be afraid to take it. The purpose of spousal support is not to punish your ex but to maintain your lifestyle.

Child support is what a noncustodial parent regularly pays to the custodial parent in order to support the children from the marriage. This way, both parents can financially contribute to bringing up the children, even if one isn't present on a regular basis. For more helpful articles, go to www.divorcemag.com/articles/ Child_Support.

Child custody and visitation:

One of the most important decisions is where and with whom the children will live. Is joint custody in their best interests, or should they live with one parent full-time with regular visits with the other? Unless your spouse is abusive, both of you should work together to create an agreement in which you both get a fair share in raising your children.

Custody battles in court are usually full of character slurs and accusations that are emotionally traumatic for you - and more so for the children. For more articles, go to www.divorcemag.com/articles/ Child_Custody.

The Waiting Period

There is usually a set minimum waiting period between the divorce petition and the final decree. Even if your process is very quick, the waiting period must elapse before the judge officially grants the divorce. Lengths vary between states and provinces, but the average waiting period is about six to twelves months.

The Divorce Judgment

After all the issues have been decided (either by you and your spouse or by a judge), a court clerk reviews all the papers and sends them to the judge. When the judge signs a document that officially ends the marriage (a Divorce Judgment Order or a Divorce Decree), you are legally divorced — and free to remarry if you choose.

The divorce process is complicated, and this brief summary doesn't touch on what an emotional rollercoaster ride a divorce is. It's a wrenching experience that can cost a lot of money and upset your lifestyle in profound ways; it can also damage your children's psychological growth if you and your spouse don't consider their well being and act in a way that supports an amicable divorce. But once it's done, you're free to start over — so the sooner you get to the end, the better for all involved. Consult the necessary divorce professionals (family lawyers, divorce mediators, Certified Divorce Financial Analysts, accountants, therapists, etc.) to find out how to make your divorce process as quick and painless as possible.

Josh Simon and Jeffrey Cottrill were contributing writers for Divorce Magazine.

For more articles, and a more indepth explanation of each of the subjects covered in the divorce process, visit www.divorcemag. com/articles/Separation Divorce Process.

divorcelawyers

Tips for keeping your legal fees down and getting the best possible outcome.

How to Work with Your Divorce Lawyer

By Diana Shepherd, with notes from Josh D. Simon

ou and your lawyer will become partners, for better or for worse, during and perhaps for years after the divorce process. How well your partnership works can have an enormous effect on your divorce and how much you'll have to spend in legal fees. Here are some tips on how to work with your divorce lawyer.

What Your Lawyer Needs to Know

Once you've chosen a lawyer, you'll need to provide information. When your lawyer requests information, respond as quickly, completely, and concisely as you can; don't write a 24-page document when all that was required was a "yes" or "no." The following checklist will give you an idea of what you may need to disclose:

- Why are you seeking a divorce?
- What caused your breakup? If you're secretly hoping for reconciliation, then you and your lawyer are working towards different goals.
- Personal data about you, your spouse, and your children (if any).
 Write down your names; your home and work addresses and telephone numbers; your ages and places of birth; your Social Security or Social Insurance Numbers; your states of health, both mental and physical; your Green Card(s) and immigration papers (if applicable).
- Facts about your marriage. When and where did you get married?
 Did you sign a prenuptial agreement? If so, bring a copy. Have either of you been married before? Will there be issues involving your children, such as custody or access?
- Financial information. What assets and debts did each of you bring into the marriage? What are your incomes and what are your expenses, jointly and individually? What are the names and addresses of your employers? How much money do both of you have invested: in the bank, the stock market, etc.? Has either of you invested in insurance or a pension plan? What property do you own? Was the property purchased before or after the marriage? Do you have a mortgage? Prior to seeing your lawyer, create a budget detailing how much you spend every month on items such as housing, food, clothing, personal grooming, gifts, vacations, etc. If you have children, make sure you include their expenses.
- Legal documents. Bring copies of prior or pending lawsuits, bankruptcy suits, judgments, and garnishments. Your divorce goals. Be very specific about your goals in terms of realizing your future; make sure your short-term goals for property, other assets, custody,

visitation, and support are consistent with that future.

What Your Lawyer Expects from You

Your lawyer hopes you'll be calm, businesslike, and well prepared. Ideal clients can control their emotions, are organized, willing to work with the lawyer, and listen to their lawyer's advice.

Your lawyer will expect to be paid on time and in full. If your financial situation is bad, your lawyer may be able to create some kind of payment plan. If you're broke because your ex cleaned out the bank account, your lawyer can file motions asking the court to grant temporary orders for child or spousal support, custody, payment of your lawyer's fees, etc. And if you suspect your divorce might get nasty, ask your lawyer about filing orders to protect you and/or your kids — financially and physically.

To get the best service from your lawyer, it's essential to be a good client. Here's how to gain your lawyer's respect:

- · Don't call your lawyer outside of work hours unless it's an emergency.
- Don't burden your lawyer with your emotional issues; hire a therapist for
- Always tell your lawyer the truth, even when it's unpleasant or unflattering to you.
- Be realistic. Don't expect your lawver to behave like the heroic lawvers on TV or in John Grisham novels.
- Don't blame your lawyer for the system or expect him or her to change it.

If you don't abide by these tips, your lawyer may want to quit your case. This may also happen if you don't communicate properly, if you continually don't follow the lawyer's advice, or if you don't pay your legal bills. But if you're cooperative and reasonable, it's more likely that your lawyer will trust you and work hard on your behalf.

However, your lawyer may keep representing you even if you inadvertently annoy him or her — if only because you're still paying him or her to work for you. Or maybe your lawyer is just too polite. If you detect impatience or weariness in your lawyer's tone or body language, consider whether you're burdening him or her with too many complaints about your spouse, or whether you're wasting time by asking a lot of obvious questions or by venting your frustrations. It's also possible that you did something to hurt your case strategy, such as mentioning something to your spouse (or your spouse's lawyer) that should have been kept secret. Perhaps your last check to the lawyer bounced, or maybe you were rude or unprofessional to one of the firm's paralegals or secretaries.

How well your partnership with your lawyer works can have an enormous effect on your divorce and legal fees.

If you think you may have annoyed or angered your lawyer, ask if this is the case. If you have done something wrong, apologize for it; if there has been a misunderstanding, clear it up immediately. It's important that you and your lawyer maintain a strong, trusting relationship in order for you to get the best possible representation — and to achieve the best possible outcome.

What You Should Expect from **Your Lawyer**

From the day you hire your lawyer, you both should have a clear understanding of what you need and expect from each other. Ask for a written agreement that details the terms of your lawyer-client relationship. If he or she won't provide one, find another lawyer.

After learning about your case, your lawyer should create a strategy. Be aware that this plan may change along the way, depending on what your ex and his or her lawyer does.

Your lawyer should clearly explain all your options, and offer advice regarding the best paths to follow, but respect your wishes if you strongly disagree with a suggested course of action. If you find yourself in constant disagreement with your lawyer, either you've chosen the wrong person or you're being unreasonable. Consider your motivations and actions to see if you're refusing your lawyer's advice for purely emotional reasons.

Even a good divorce lawyer will sometimes have bad news for you: that your spouse won't budge on an important issue; that you'll have to give him or her money or other assets; or simply that your expectations are unrealistic, illegal, or not financially feasible. Expect to feel frustrated or disappointed from time to time as your divorce progresses, but don't take it out on your lawyer! He or she can't always pull a great solution out of his or her metaphorical hat.

You should expect your lawyer to return phone calls reasonably promptly (24 hours is reasonable if he or she isn't on vacation), and to consult you before taking any major actions.

Finally, if you want to ensure that your divorce agreement reflects your goals - and doesn't cost you an arm and a leg — then stay involved with the process, and answer your lawyer's requests promptly and honestly.

Diana Shepherd is the former Editorial Director of Divorce Magazine. Josh D. Simon is a writer for Divorce Magazine.

For more financial articles to help you with your divorce process, visit www.divorcemag.com/articles/ **Divorce Lawyers.**



A Look at Property Issues in Divorce

By Diana Shepherd, Certified Divorce Financial Analyst™

Your divorce or settlement agreement should state who gets each asset or how the asset or the proceeds from its sale will be divided. Here's a look at the most common categories.

ou've sat down with your spouse and hammered out what you think is a pretty great settlement: you get to keep all of the property you really wanted, and your ex gets stuck with all of the debt. But whether or not that agreement will hold up in court depends on a number of factors, including how it is worded, whether or not there was full financial disclosure by both parties, and possibly whether both parties had independent legal counsel.

That being said, you should make every effort to negotiate your divorce agreement rather than fight over every item in court. Such agreements have several benefits over a judge's ruling, including: they take less time; they reduce the financial and emotional costs; and the parties are more likely to abide by the terms of the agreement.

This article will cover property issues only; your divorce agreement will need to thoroughly address spousal or child support as well as custody and visitation issues. Your agreement should be very comprehensive — particularly with regard to how the property is divided. Once you sign an agreement regarding property division, it cannot be changed unless both of you agree to the changes. It's up to you to make sure that your lawyer doesn't leave any assets out of your agreement (unless it's something that you're going to litigate in court). Your agreement should list financial assets, including retirement assets and real estate, and personal items that are valuable and/or important to you. It should state who gets each asset or how the asset or the proceeds from its sale will be divided

Let's take a look at the most common categories.

Financial Assets

Financial assets include checking accounts, savings accounts, Certificates

of Deposit, money-market accounts, stocks, bonds, Real Estate Investment Trusts (REIT), mutual funds, savings bonds and cash. These assets may be more important to the non-working or lower-income-earning spouse, who may need to use them to cover some of his or her living expenses.

Retirement Assets

Remember that not all assets have the same tax consequences. Retirement assets are generally "before tax" assets. This means that in order to access the money, you have to pay income tax on any distributions you receive. In some cases, you may also have to pay a penalty on the distribution in addition to any income tax. For example: Mary suggested to Gus, "You keep your retirement assets, valued at \$100,000, and I'll take the money-market account, valued at \$100,000." Gus agreed because it sounded like an equal division of the assets. However, when Gus retires in 2015, he'll pay tax on the distributions. So if Gus pays tax at a rate of 25%, then he would end up with only \$75,000 versus the \$100,000 that Mary received.

In the U.S., there are many different types of retirement assets, including defined benefit plans, defined contribution plans, IRAs, and Roth IRAs. You need to determine how defined benefit plans, such as pensions, will be divided between you and your spouse; this is generally spelled out as a percentage

of the retirement benefit at the time of the divorce. It is also imperative for the agreement to state if the employee's spouse will be entitled to survivor's benefits if the employee dies. If you're the non-employee, you must find out whether you qualify for survivor benefits; if not, you may be better off with another asset.

Defined contribution plans include 401(k) plans, profit sharing plans, simple IRAs, and other types of contributory plans. Generally, these can be divided today, and the non-employee spouse can take the percentage that is awarded and roll it over an IRA or perhaps maintain it as a separate account in the same plan. The agreement should specify the percentage that you and your spouse will receive.

IRAs or Roth IRAs are also easily divisible. Remember that distributions from Roth IRAs will generally not be taxed, while distributions from IRAs will generally be taxed. As a result, \$10,000 from a Roth IRA is probably a better asset than \$10,000 from an

In Canada, there are two basic types of pension plans. They are called "Defined Contribution Plans" and "Defined Benefit Plans." A defined contribution (DC) pension plan specifies who makes the contribution(s), how much the contribution(s) will be, and when the contribution(s) will be made. In

Generally, the person who takes the property will be expected to pay debt related to the property. Does this mean that the other spouse has no financial obligation for a joint debt? ABSOLUTELY NOT.

general, the value of a member's entitlement under a DC pension plan at any point in time is simply the account balance at that point in time. In contrast, a defined benefit (DB) pension plan specifies the formula to determine a lifetime pension to be paid to the member upon retirement; you should consider using an experienced pension valuator (usually an actuary) to value the benefit of this future income stream. Depending on the type of plan and which province you live in, a portion of the pension (usually the portion accumulated during your marriage) may be subject to division like any other family asset. If one or both spouses have Registered Retirement Savings Plans (RRSPs), the portion accumulated during marriage will also be subject to division.

The Canada Pension Plan (CPP) also provides for the sharing of pension credits accumulated during a marriage or common-law partnership. When a relationship ends, CPP credits built up by the individuals during the time they lived together can be combined and then divided equally between them by means of "credit splitting". As a result, the person with fewer credits receives some credits earned by the other so that they both have the same number of credits accumulated during the relationship. In order to take advantage of credit splitting, you must contact Service Canada and provide the necessary documentation; to learn more, go to: www.servicecanada.gc.ca/eng/isp/pub/ factsheets/credit.shtml#tphp.

Employee Benefits

In addition to retirement plans, many employers provide other fringe benefits and incentives to their employees. These benefits include yearend bonuses, accrued vacation time, accrued sick time, health insurance, life insurance, disability insurance, expense accounts, stock options, and more unusual benefits such as Phantom Stock, Stock Appreciation Rights, and Restricted Stock.

Some of these benefits may be included in your list of assets, other benefits may be included as income, and some may not be included at all. Determining if a benefit should be treated as a marital asset, income, or nothing at all can be very subjective. Different jurisdictions and judges may view the benefits differently. As a rule of thumb, if the benefit is guaranteed, then it should be included as an asset or as income. A year-end bonus could arguably be an asset, an income item, or nothing at all if it is not guaranteed. For example: Barbara and Jeremy were married for 15 years. Jeremy, the employee-spouse, received a bonus every year. Barbara could certainly make a reasonable argument that it is an asset or income

for purposes of calculating child support and alimony. Vested stock options would also be an asset; with the changes in the market, they may not have any value, while unvested stock options, on the other hand, may not be an asset.

Personal Property

List your personal possessions, particularly those that are important to you, and note how they are going to be divided. This would include big-ticket items, such as cars, boats, and motor homes, as well as items such as expensive jewellery or furniture (note: most furniture will be assessed at garagesale prices, so that leather sofa is now worth \$200, not \$2,000).

Keep the value of these assets in perspective — and recognize when it is time to give up the fight. We have all heard of those cases where parties spend thousands of dollars fighting over an asset that's worth less than \$100.

Each spouse should keep copies of joint tax returns. We recommend that you keep at least the past five years; in addition, you will need records to calculate the cost basis for any assets that you keep.

Real Estate

Real estate includes your marital



Once you sign an agreement regarding property divison, it cannot be changed unless both of you agree to the changes.

— as well as any business property. The properties should be listed, and the divorce agreement should address how they are going to be divided. If the property is going to be sold, the following issues need to be addressed:

- Who is going to pay the expenses until the property is sold?
- How will the proceeds be divided?

Debts

Generally, the person who takes the property will be expected to pay the mortgage or debt related to the property. Does this mean that the other spouse has no financial obligation for a joint debt? Absolutely not. Unless the spouse who takes the property refinances the mortgage, both spouses will still be obligated to pay the debt. The divorce decree cannot terminate a financial obligation to your creditor: in the case of joint debt (mortgage, joint credit-card, etc.), even if the divorce agreement specifies that one spouse will be responsible for paying the debt, this does not release the other spouse as far as the creditor is concerned. If one spouse refuses to or cannot pay, then the creditor will come after the other spouse to pay the debt no matter what the divorce agreement states. If only one spouse is obligated on a debt (e.g., credit card in husband's name only), however, then the other spouse cannot be held liable for it.

Closely-Held Business

A closely-held business can be in the form of a sole proprietorship, corporation, general or limited partnership, or limited liability company. Before one spouse agrees to

take a business interest, he or

she has to make sure there are no restrictions on owning the interest. There could be legal or contractual restrictions on which spouse could own the business interest.

For instance, if the business is a professional corporation (as defined by state or provincial law), then one spouse may be legally restricted from maintaining an ownership interest. Here's an example. Joe is a physician and Barb is an accountant; in many states or provinces, only Joe could own his medical practice and only Barb could own her accountancy practice. Another restriction may exist if there is a liquor license or taxicab medallion that is only transferable with government approval.

A "buy-sell" agreement is an example of a contractual restriction that may preclude a transfer to a spouse. If the "non-owner" spouse is awarded the business interest in the divorce, then the spouse may be forced to sell the business interest at a substantial discount. For example, Joe owns 25% of a business that has a total value of \$100,000: his share is valued at \$25,000. If the buy-sell agreement requires Barb to sell her interest at 50% of the value. and if she is awarded the stock in the divorce, she would be required to sell her interest for \$12,500.

Other Assets

Some other assets to address in the divorce agreement include: Frequent Flyer Miles, lottery or other prize winnings, club dues and annual membership fees, inheritance and gifts (part or all of which may constitute separate property and not be subject to

division; ask your lawyer about this), and trusts naming one spouse as a current beneficiary.

Keep in mind the assets listed in this article are not by any means exhaustive. You and your spouse may have other assets that could make a huge difference to your post-divorce life, so take the time to list them carefully and discuss the financial impact of keeping one asset over another with your Certified Divorce Financial Analyst®.

The co-founder and former Editorial Director of Divorce Magazine, Diana Shepherd is currently the Director of Marketing for the Institute for Divorce Financial AnalystsTM. For more information about how a Certified Divorce Financial Analyst® (CDFA™) professional can help you with the financial aspects of your divorce, visit www.InstituteDFA.com.

More Related Articles

7 Important Factors to Remember **When Negotiating Your Financial Divorce Settlement!**

Education helps alleviate the fear for the unknown.

www.divorcemag.com/articles/ Divorce_Settlement_Preparation/ vour-divorce-settlement.html

Getting Settled

What you need to know before creating a settlement agreement. www.divorcemag.com/articles/ Divorce_Settlement_Preparation/ settlementagreement.html



By Loretta Hutchinson, Certified Divorce Financial Analyst

f you are contemplating a separation or divorce chances are your life is turning upside down, and you're overwhelmed by the uncertainty of your financial future. In order to save yourself time, money, and emotional distress later, it is important that you get started on your financial planning now.

Take these Five Steps Now

1. Build your personal credit. Obtain and review your credit reports from the three major credit agencies: Experian, TransUnion, and Equifax. A free credit report is also available to you once a year from the annual creditreport.com website. You may be surprised by what you will discover. As an example, your spouse may have incurred debt on joint accounts for which you are liable.

It is important to establish credit in your own name. If you are a stay-at-home spouse, you can establish credit based on the household income, but do it now while a house hold income still exists.

Set up credit card, savings, and checking accounts in your name and start setting aside cash reserves. These cash reserves will enable you

to pay a lawyer, other professionals and any unexpected expenses during your divorce process. You certainly do not want to feel forced to sign a divorce settlement agreement that is not equitable or one that does not meet your needs due to your lack of financial resources.

- 2. Establish a new and private mail box. Create a confidential, personal email and/or P.O. Box address to which your spouse does not have access. Another option is to have your mail sent to a trusted relative or friend's address. This will enable you to communicate sensitive information privately with your lawyer, certified divorce financial planner, financial institutions, credit agencies, investment advisors, etc.
- Gather and copy documents. Make certain that you have your own copies of all relevant financial records. This will ensure that they do not mysteriously disappear during the divorce process and your spouse can't raid joint accounts unobserved.

You are entitled to copies of all asset and liability statements (such as bank, investment, retirement plan, mortgage, auto, student loans, and credit cards. As well as duplicate real estate deeds, insurance policies, tax returns for the past three years, CDs, pre-marital agreements, promissory notes, wills, money market accounts, and check registers.

If a business is involved, ensure that you copy business appraisals, tax returns, financial statements, 401(k) and pension summaries, loan applications, bonuses, buy/sell agreements exercised stock options, and contributions to retirement accounts. Unfortunately, cash under the table is difficult to document.

If you are employed by a company, retain and copy your last several paystubs.

- 4. **Take inventory.** It is important that you also create an inventory of all your valuables such as: art, jewelry, collectibles, furnishings, furs, and motor vehicles. Don't forget to check your attic, basement, storage facility, and safety deposit box. It is also a good idea to take photographs of everything to help in this documentation process.
- 5. **Assemble a top-notch divorce team.** Having a team of quality divorce

professionals can put you in a strong negotiating position with your spouse so that you achieve the best possible divorce financial settlement.

Aside from having an experienced divorce lawyer to be your legal guide throughout the divorce process, you should also have a seasoned Certified Divorce Financial Analyst who will assist you in developing realistic financial projections and ensure that emotions do not cloud your judgment. Working together, they will help you make informed decisions that can produce positive results.

By taking these five steps now, you will launch a divorce process that offers you the greatest opportunity to make intelligent decisions and secure your financial future.

For your convenience, we have provided a Financial Information Checklist so you may use it to keep track of what you need to do.

Loretta Hutchinson, CDFA, NCC is the CEO of Financial Divorce Plan, LLC which offers services to family lawyers and divorcing people in Pennsylvania, New Jersey and Florida. You can find out more about the firm at their website: www.FinancialDivorcePlan.com.

More Related Articles

Reinventing Yourself Financially After Divorce

Some key issues you'll want to work on immediately after your divorce. www.divorcemag.com/articles/ Financial_Planning/reinventingfinancially-after-divorce1.html

Tax Tips and Traps

Get some good financial advice about the tax implications of your settlement options.

www.divorcemag.com/articles/ Financial Planning/tax-tips-andtraps.html

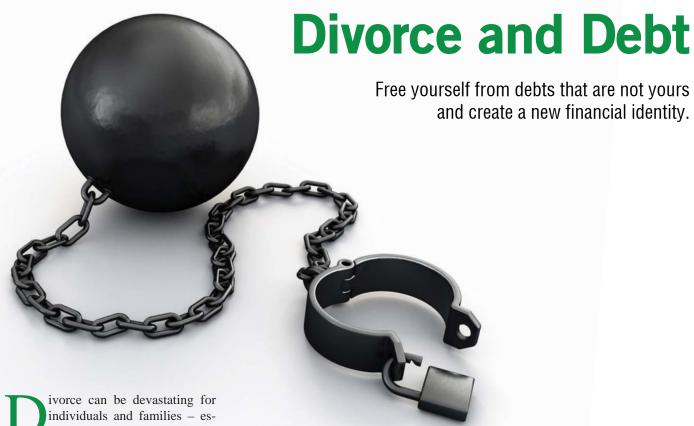
FINANCIAL INFORMATION CHECKLIST



Some Financial Next Steps:

	Obtain credit reports from AnnualCreditReport.com
	Apply for personal credit in your name
	Set up confidential email and mailing address
	Obtain copies of all relevant financial information
	Estimate your current monthly expenses and expenses after
	your divorce
Income information:	
	Pay stubs: most recent from all employment sources
	Last 3 years filed tax returns: personal and joint with any
	amendments
Statements for:	
	Checking, savings, money market accounts and CDs
	Savings bonds and cash held in safety deposit boxes/safes
	Investment accounts and individual stock/bond accounts
	Retirement accounts (including 401K, IRA, ROTH, SEP IRA,
	403B, 457 Plans, Thrift Plans in the U.S. and RRSP and RRIF in
	Canada)
	Pension plan statements and documents
	Closely held business interest and debt obligations
	Stock options
	Corporate bonus and incentive plans
	Annuity holdings
	Term, universal and whole life insurance policies
	Mortgages held and valuations on real estate properties
	Personal, auto, home equity and school loans
	Credit card and any outstanding debt obligations

divorceandfinance



individuals and families – especially when it comes to your finances. While the legal aspects of the dissolution of marriage may end when the divorce is granted, the financial implications may last for years to come.

If you're currently going through a divorce, thinking about one or are already divorced, now is the time to take the necessary steps to get your financial house in order to ensure you enter into single life with a good handle on your personal finances.

Obtain a Credit Report

While divorce discussions may have revolved around custody, alimony and division of assets, it's often difficult to decide who will be responsible for the debt you have incurred while married. In order to do this, you will need to know how much you owe, individually, and as a household.

Start by taking a look in your wallet to see how many credit cards you share with your spouse, and stop using any joint accounts. The last thing you want to do when creating a new financial identity for yourself is to add more joint debt.

It is also a wise idea to get a copy of your credit reports. You can obtain your credit report(s) from one of the three major credit reporting bureaus, TransUnion, Equifax and Experian in the U.S. and TransUnion and Equifax in Canada. The reports list your financial liabilities and if you are paying your creditors on a regular basis. Take extra care when reviewing your reports to make sure there are no secret accounts waiting to surprise you. When a marriage begins to fall apart, it is not uncommon for one spouse to run up debt without the other knowing.

By Jeffrey Schwartz

Even if you completely trust your ex, or soon-to-be ex, taking this step will give you a better understanding of where you stand financially.

Debts: Ours, Yours or Mine?

Next, take the time to go through your credit reports carefully to identify which debts are shared and which debts belong to you as an individual.

When you are approved for a credit account in your name only, you become the primary account holder. This means that you alone are responsible for any debts incurred. Even if your ex has been piling on debt as an authorized user on

the account, you are still liable for the full amount.

If you are joint account holders, you are both responsible for the debt and any defaults or late payments will show up on both of your credit reports. When it comes to joint accounts, it's important to know that your agreements with any creditors are separate from the terms of your divorce settlement. Even if your divorce decree orders your spouse to pay a particular debt, creditors can still demand payment from you as a joint account holder - leaving you with a financial headache down the road.

Likewise, if the court orders your spouse to pay a debt that is solely in your name, you can still find yourself on the hook for the debt. If your ex defies this court order by not refinancing or failing to make payments against the debt, there is no real legal recourse against him or her. Again, the creditors are only concerned with who owns the debt - not who has been assigned responsibility through the courts.

Beware of Unexpected or **Hidden Debts/Costs of Divorce**

While enveloped in the emotional aspects of divorce, you may overlook some hidden or unexpected costs. This may result in financial trouble for you down the road.

If you have to sell your home and terminate your mortgage early, you may have to pay a penalty to your lender. If your home has increased in value, you may have to pay tax on your capital gains. These deductions need to be taken into consideration.

If you have co-signed on an auto lease or loan with your spouse, it is a wise idea to have yourself released from the obligation. Failure to release yourself could lead to serious debt or even legal action if your ex fails to make payments.

Similarly, it is a wise idea to review any life insurance or health insurance

policies that covered your matrimonial household. If you are not listed as an owner on these policies, your ex can easily cancel or alter the policy without having to disclose this information to you. This can be detrimental to older divorcees, who may find it difficult to get insurance coverage later in life.

One of the biggest items often overlooked in the emotional turmoil of separation and divorce are the tax implications. Child tax benefits, dependent tax credits and child care credits will no longer be added to the household finances. Instead these will be paid out to one party or the other, potentially leaving you with an unexpected reduction in income.

> **Enter your single life** with a good handle on your personal finances.

If you collect alimony or child support, be prepared to claim it as taxable income. While Canadian legislation excludes child support payments from taxations, many states consider support payments as income. On the opposite side of this, the individual paying the alimony or support can write it off as a tax deduction.

If you are taking a disproportionately large amount of marital property, you may be required to pay your spouse a sum of money (sometimes referred to as an "equalization payment") to even out the financial split. Situations that might require an equalization payment could involve a valuable work of art or a pension plan that cannot be divided.

Seek Legal and Financial Advice

Once you have a better handle on your financial situation, it is a good idea

to consult with both your legal advisor and your financial advisor. At the end of the day, divorce is not a simple process, and you will want expert advice when it comes to dividing assets and debts.

If you find yourself struggling to make ends meet, or if you're having a difficult time managing your debts and don't know where to start, try contacting a trained, credit counselor, they will put you on the right track. They can help assess your debt and provide you with options to make debt repayment a priority in your single life.

Jeffrey Schwartz is the President of the Credit Association of Greater Toronto (CAGT) and the Executive Director of Consolidated Credit Counseling Services of Canada. Consolidated Credit is a Canadian non-profit credit counseling organization that instructs consumers about personal finance through webbased budget and debt analysis tools, financial literacy community outreach programs and in-person or telephone counseling. For more information on credit counseling, debt management, and budgeting visit their website at www.consolidatedcredit.ca.

More Related Articles

Will Debt Be A Factor In Your Divorce?

Often people think that only low income families have debt issues. when in fact many higher income earning couples accrue significant debt as well.

www.divorcemag.com/articles/ Financial_Planning/debt-be-afactor.html

Taking Control

Gain control of your finances and your life during divorce by better understanding your expenses and vour income.

www.divorcemag.com/articles/ Financial_Planning/taking_control.

childrenanddivorce

Breaking The News To Your Kids

How, what, and when to tell the children about your divorce.

urt, pain, loss, and anger are feelings you may have about your divorce. And while this may be one of the most stressful periods in your life, it's at least doubly so for your children.

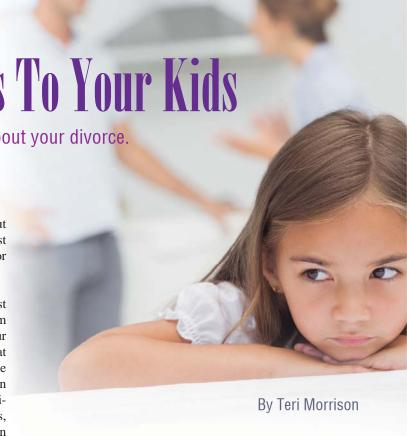
Experts agree that far too often, it's children who suffer most in separation or divorce, so it's important to handle telling them in a mature, adult manner. "Before you tell your kids about your decision to end your marriage, discuss with your spouse what you are going to say and how you will say it," says Stephanie Marston, a licensed marriage, family, and child counselor, in her book The Divorced Parent. Julie Criss-Hagerty, Ph.D., a licensed clinical psychologist in Newhall, CA, concurs and adds, "The optimum time is when you have made the final decision to separate and you have a time line as to what is going to happen. Have a game plan in mind with details about visitations, phone calls, and where Mom and Dad are going to be living." The more information children have about the day-to-day facts, the better they are able to deal with this period. Here are some strategies for talking to your kids and helping them deal with the aftermath of the news.

Tell Them Together, as Early as Possible

If possible, this job should not be done solo. "There are several advantages to telling your children the news together. You let them know that your decision is mutual, mature, and rational, one that you both have considered carefully and to which you are committed," says Marston.

While it's important not to put off breaking the news for too long, you should also avoid jumping into it without thinking about it first. You and your ex-spouse need to take the time to develop a clear plan or strategy for telling the kids before you talk to them. You can make this difficult conversation a little easier by deciding who will say what and by agreeing to support each other in front of the children.

Parents are often surprised that their children know about an impending separation or divorce long before they are officially told. That's because separation and divorce are usually preceded



by tension or arguing in the home. However, the kids still need

to be officially told, no matter what they might have figured out

for themselves.

"It's best if both parents can give the children the news as a couple," confirms Robert M. Galatzer-Levy, M.D., a Chicagobased child and adolescent psychiatrist and the author of *The Scientific Basis of Child Custody Decisions*. "If they can cooperate enough to do this, it will send a positive message about the future." This approach will give both of you an opportunity to reassure your children of your continued love for them. However, if you think there's going to be a lot of conflict or a confrontation if you tell the children together, then it's better to have one of you break the news to the children alone. Re-enacting major battles in front of your children will probably do more damage

See Things Through Your Children's Eyes

than the news of the separation or divorce itself.

It's a good idea to work out some of the details of your divorce before you sit down with the kids. Knowing things such as where they will live, which parent they will live with, and visitation schedules will help your kids get over the initial shock of the news. Although your children will have an immediate emotional response to the news of your separation or divorce, don't be surprised if most of their questions are practical and appear somewhat self-centered.

Children's concerns often depend on their age. "Most children have questions about their security: where they are going to live, or if they're going to stay at the same school," says Carol-Ann Flicker, Ph.D., a clinical child psychologist in Beverly Hills. "If they don't ask the questions, they may act them out. Younger children in particular 'play divorce' and take various roles. In some children, there will be sadness and depression. Other kids will be hyper or aggressive, and in some cases, you will see regressive behavior."

"It's important to see the problem through your child's eyes," says Dr. Galatzer-Levy. "A three-year-old might be most concerned about where the dog's going to be living, while a fifteenyear-old wants to know if he or she'll be going to a different high school." Both you and your ex-spouse may want to consult parenting books or a therapist or mediator before talking to your children.

Be Honest

When it comes to telling the children about the reasons for your separation or divorce, honesty is of the utmost importance. "Try to be as truthful as you can given the age of the kids. Children don't just listen to the words. They listen to the tone; they notice the look. They see the evidence," Flicker says. Criss-Hagerty agrees: "Deceptions may be easier for the parent in the beginning, but they will backfire later, and the child will get angry when he or she finds out that the truth has been withheld."

Be Age-appropriate

Being honest doesn't mean you should fill them in on every sordid, adult detail; make sure you talk to them in an age-appropriate manner. "A younger child needs simple information, and it should cover what's happening and what's going to happen to them. Don't give them too much information all at once," advises Flicker. "Teenagers may be more willing to ask why - and they may question the fidelity of one parent. The bottom line in divorce is: don't lie and don't bad-mouth the other parent."

Stick to the Facts

Divorcing parents of adult children should also refrain from saying too much. It's tempting to use your adult kids as sounding boards or therapists, but the long-term problems you'll cause far outweigh any short-lived satisfaction you might feel after unburdening yourself to your child.

Keep It Real

You may also feel compelled to paint a picture of a "better life" after the divorce to smooth things over. Don't promise things that won't or can't happen. If the children ask you something that you're unsure of - whether or not everyone has to move out of the family home, for example — let them know you're not sure and that you'll keep them up-to-date.

Be Prepared for All Types of Reactions

A child's age, gender, and level of understanding will affect how they react to the news of your impending separation or divorce. A preschooler may not understand the implications of divorce, but they will certainly notice an absent parent and may fear complete abandonment. An adolescent might assign blame to the parent he or she believes is at fault. Most children feel guilty, but while a teenager may wonder and ask if he or she is the cause of the separation, a younger child will often assume he or she is responsible. Above all, let your children express their feelings about the separation or divorce, whether it's denial, sadness, or anger. Since you're probably going through a pretty tough time yourself right now, you may be tempted to conclude that your kids are fine when they're actually quite upset.

Listen

Most children respond to the news of a separation or divorce with a lot of questions, such as: "Why is this happening to us/ me?" or "Why can't we all live together?" While it's important to listen to their concerns and answer their questions honestly, it's just as important to listen for their "hidden" questions and concerns. A child often won't ask the questions that are really on his or her mind: "Is it my fault?" "Will you leave me next?" "Will you always love me?" Children of any age will need repeated assurances that you love them and won't leave them. "Children of divorce often feel abandoned, particularly when one parent leaves. This is why the phone calls and the knowledge of when they will be visiting the absent parent are crucial. Reassure them that you understand their feelings," says Criss-Hagerty.

Keep the Kids Out of the Middle

You can't stress enough that this is an adult problem, that the adults are going to work it out, and that you're going to continue to love your children, no matter what happens.

Don't ever use your kids as bargaining tools. Every parent in the middle of a divorce has probably thought at least once of using his or her child to get back at a former spouse. Thoughts of withholding support, refusing visitation, or just plain dumping on your kids about your ex may give you moments of pleasure, but ultimately, these actions will only hurt your children. Nor should you force your children to take sides. Do whatever you can to avoid asking them to give up their loyalty and love for their other parent, either directly or indirectly. This includes subtly trying to find out information about your ex's activities or telling the kids you'd like to buy them new shoes "but Dad's not giving us enough money," for example. Trying to co-opt a child's loyalty is very damaging: your children will start to feel responsible for your problems and try to solve them. Remember that your kids aren't divorcing your ex: you are.

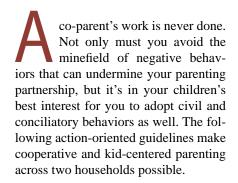
Teri Morrison is a former Contributing Editor to Divorce Magazine.

parenting

15 Things You Must Do as a Co-Parent

Co-parents should seek to act in the best interest of their children.

By Deesha Philyaw and Michael D. Thomas



1. Know Which Pitches to Swing At

Do not swing at everything that's pitched. Even when both co-parents are committed to being cooperative disagreements and misunderstandings are inevitable. Knowing which pitches to swing at — and which to let pass — is the key to your peace of mind as a coparent.

2. Be the "Bigger" Co-Parent

Even when you're not swinging at everything your ex pitches, it's still possible to get burned out on co-parenting, especially when your co-parent is not pulling his weight. When that happens, your child needs you to be the "bigger" co-parent Being the "bigger" co-parent means doing the right thing for your

child regardless of what your co-parent does or doesn't do.

3. Take Responsibility

When your children witness you at a less-than-proud co-parenting moment (it happens to all co-parents), let them also see you not blame the other parent for it. Instead, take full responsibility for your actions. You can't control other people, but you can control yourself.

4. Be Flexible

While kids do thrive on the consistency and stability a schedule provides, there are times when a little flexibility can go a long way in the best interest of your kids. Usually, if you weigh the pros (the kids get to go on a special trip) and the cons (the kids will be with him during my time), you'll find that your flexibility is worth it because your kids are worth it.

5. Lose the Sense of Entitlement

A common roadblock to cooperative co-parenting occurs when one parent feels entitled to more parenting time than the other. The entitled parent considers himself the real parent or the better parent. He wants the other parent to go away, or he tries to act as a gatekeeper to the child. You may believe your ex's infidelity or character flaws render her undeserving of time and closeness with your child, but your child deserves and has a right to this relationship, regardless.

6. Enjoy Your Child-Free Time

Consider it a glass-half-full approach to co-parenting: though you miss your child when she is with the other parent, your co-parenting arrangement affords you child-free time that's yours for the taking.

Some co-parents struggle with deep sadness when their children are with the other parent, even in the absence of safety concerns. They feel as if they are missing out on parts of their children's childhoods, or this aspect of their divorce is unfair. We encourage them to acknowledge and work through those feelings and also to see the situation through their children's eyes.

7. Respect Your Child's Relationship with the Other Parent

Regardless of what happened in your marriage or since the breakup, your child has a right to have a relationship with both parents if both are fit and willing, without micromanagement or interference from the other parent. Divorce brings a lot of change and uncertainty for children, but having a relationship with both parents is one thing they should be able to count on, enjoy, and not feel conflicted about. Try to be a gateway, not a gatekeeper.

8. Encourage Your Child to **Respect the Other Parent**

The best way to encourage your child to respect the other parent is to demonstrate that respect yourself. Respect does not equal agreement; you may disagree with your ex's parenting style, her religious beliefs and practices, whom she dates, and other choices, but short of any harm coming to your child, you can still show respect for or at least hold your tongue about them.

9. Keep the Lines of **Communication Open**

Co-parenting isn't possible without some level of communication. Using children as messengers isn't an option, so co-parents must be willing to stay in touch and share information. If faceto-face and telephone communication proves too volatile, some co-parents use e-mail or texting. But remember that with e-mail and texting you don't have the benefit of tone of voice, facial expression, or other nonverbal clues to soften words that might otherwise sound harsh.

10. See Your Ex through Your Child's Eyes

If negative feelings about your child's other parent just won't subside, try seeing him through your child's eyes. A child looks at a parent, warts and all, with love. You may no longer share these feelings, but the other parent remains central to your child's life and well-being. So when you interact with your ex, do so as you would with any person who is important to your child — with respect and civility.

11. Mind Your Business

It's unfortunate, but some co-parents attempt to use their children to spy on the other parent. Anything that happens in your ex's personal life or during her parenting time that doesn't harm your kids is no longer your concern. If you do believe something is going on that is harmful or potentially harmful, communicate your concerns to your ex, acknowledging her right to privacy, right to discipline, and right to make decisions regarding your child's welfare, including health, education, and religion, if you share legal custody.

12. Move On

Simply put, though not simple to do: let go of the old relationship. Doing so frees you to be a fully engaged parent and a more cooperative co-parent.

13. Turn Over a New Leaf

Each day, each interaction, is an opportunity to repair and rebuild a coparenting relationship that has been damaged. How you started is not how you're destined to end. Be willing to extend (and accept) olive branches, for your child's sake.

14. Offer (or Ask for) **Forgiveness**

Many of the dos and don'ts we're sharing may sound impossible given the intense feelings and fallout many co-parents experience in the wake of a breakup. What helped us and other coparents get to a place where we could focus primarily on our children (and not each other) was a clear separation between our past marital relationship and our current parenting partnership. We consider our old relationship dead and buried. When unresolved issues from this relationship "rise from the dead," we think of them as zombies

that can terrorize our parenting partnership. That's pretty dramatic imagery, but some co-parents have found it helps them envision what's stopping them from moving forward as a team. One thing that can help keep the walking dead of your old relationship at bay is forgiveness.

15. Look to the Future

Your child won't be a child forever. If you're wrangling with the other parent right now over issues related to your child, these may no longer be issues when your young child becomes a teen or when your teen becomes an adult. But adulthood isn't necessarily the end of your connection to your ex, if you factor in higher education and possibly weddings and grandchildren. Will your present co-parenting conflicts matter then? Do they really matter now, in the grand scheme of things?



This article was adapted with permission from the book Co-parenting 101: Helping Your Kids Thrive in Two Households after Divorce by Deesha Philyaw and Michael D.

Thomas ©2013 New Harbinger Publications. More information can be found online at: www.newharbinger.com

More Related Articles

The Co-Parenting Relationship Healthy co-parenting is a way to carry your children through the crisis of divorce to a safe and happy future. www.divorcemag.com/articles/ Children and Divorce/coparenting relationship.html


What Your Child Wants Most Is To **Freely Love Both Parents**

Each time your child hears a negative comment about someone they love their inner light dims just a little. www.divorcemag.com/articles/ Children and Divorce/what-yourchild-wants.html

parenting

5 Ways to Keep Children Out of **Conflict During Your Divorce**

By Alison Fosberry



arents often face very stressful situations during a divorce. Sometimes stress can cause parents to vent to their children, and conflict can surface in front of them. It is important to realize that children can become anxious when they are exposed to family conflict.

Children rely on their home environment for stability and comfort in order for them to develop emotionally. When there is conflict, it can feel as though their world is crumbling, and their sense of safety and trust becomes compromised. Certain issues that seem trivial to adults are significantly intensified in the mind of a child.

It's not too late to do the right thing if you have mistakenly fought in front of your children or have said negative things about your ex. Here are 5 ways you can ensure children, especially the young ones, are left out of conflict:

- 1. Resolve your anger. You and your ex-spouse are beginning a different relationship as co-parents. Resolving anger and resentment will make your life much easier, and it will make for a relaxed transition. If you need professional help with resolution, get it quickly. Your children will thank you for finding peace, and your interactions with your ex will become stress-free.
- 2. Discuss issues only when children are not around. It is very important to address disagreements with your ex at a place where children


cannot hear. This does not mean going into the bedroom to raise your voice. Children are very perceptive, so even if they can't hear exactly what you are saying, they know you are fighting. They immediately become frightened, and if this continues they can develop persisting issues with anxiety. Consider meeting with your ex when your children are in school or while they are at an after school activity; or meet your ex at a quiet café where the environment encourages a more friendly discussion.

- 3. Don't burden children with adult problems. Children can panic when they hear parents complaining about money, custody, or other issues that they don't fully understand. They may think their football team, hockey league or other expenditures are the reason for your worries. It's best to vent about these issues with another adult. Children often blame themselves, and when there is a divorce or separation they become even more sensitive.
- 4. Speak only positively about your ex. Dealing with an ex can be extremely challenging. When you make negative comments, know that you are attacking either your child's mother or their father. When you experience the urge to point out your ex's flaws, imagine how it would feel if someone was attacking one of your parents. Even if your ex is not the best role model, pointing this out only damages their relationship further, and children will eventually resent you for these comments. If you change your attitude and only speak highly of your ex, they will be humbled by your maturity during this difficult time.

Dad 5. Ensure that they understand the divorce is not their fault. You can never tell your children too many times that they are not responsible for the divorce. Repeatedly explain that divorce happens because relationships change over time, and adult issues are complicated. Emphasize your love for them, and tell them daily that they are not to worry about adult problems. Tell them to concentrate on being children and good students, and that you as parents will solve any problems that may arise.

It's unfortunate that your marriage has ended for one reason or another, but vou can ensure vour children don't have to deal with the consequences of their parents' decisions. Find positive ways to nurture your child's relationship with your ex. Your optimism will relieve them, and they will be glad to take a break from worrying about their family situation. When they are old enough to make sense of their childhood, they will be extremely grateful that you took control of your behavior and left them out of conflict.

Alison Fosbery, M.A. is a relationship and family counselor practicing in the Greater Toronto Area. She has worked with children and adults of all ages and backgrounds for over ten years. She is a member of the Association for Conflict Resolution and has authored several articles for www.MarriageAnd Separation.com and is an expert blogger on the site www.BlogsOnDivorce.com. Visit her website for more information at www.AlisonFosbery.com.



More Related Articles

How to Tell Your Children About the Divorce

Learn what shocks children and how to help your children accept the news of your divorce.

www.divorcemag.com/articles/ Children and Divorce/the-shockof-divorce.html

Prepare Yourself for How Your Children Respond to Your Divorce

The different kinds of emotional reactions your children may have after you tell them about your divorce.

www.divorcemag.com/articles/ Children and Divorce/childrens responses.html

Best Practices to Make Divorce Easier on Your Children

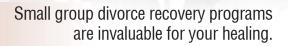
There are steps parents can take to lessen the emotional impact of divorce on their children.

www.divorcemag.com/articles/ Children and Divorce/bestpractice-to-make-divorce.html

healthandwell-being

Damage Damage

By Kevin Karlson



good divorce recovery program has no equal — nothing is as helpful for recovering from the trauma of divorce, and that includes counseling or therapy. Good divorce recovery programs include these components:

- Education about the process of recovery from the trauma of divorce, normal legal processes of divorce, effects on children, relationship patterns to be recognized and broken, what good relationships look like, the importance of forgiveness to healing.
- Small group discussion and the formation of supportive, non-romantic personal relationships.
- Daily journaling about all the feelings, thoughts, memories, and reactions of your marriage and divorce.

Of the three components, it is the small group discussion that people find the most useful (I know because we did follow-up surveys and interviews in a divorce recovery program I helped to lead, and that is what we found every time). Make sure the program you attend has a small group component. Being in a small group (with no more than eight people) who are going through, or have gone through, what you are experiencing in your attempt to recover from your divorce is very healing. The stories you will hear, and the challenges that you share, create a bond that can begin the process of healing a broken heart, can lead to forgiving former spouses, and can create new and positive relationships that last a lifetime.


Daily journaling during the program (or at any time if you don't find a divorce recovery program) can be immensely helpful in facilitating your own divorce recovery. The idea is to write letters to yourself about your current thoughts, feelings (especially important), and experiences as you recover from your divorce. Expressing feelings on paper is very helpful in both understanding what they are and how they affect you, as well as in unblocking the normal grieving process that can readily be interrupted by the chaos of divorce. Going back to read your earlier entries can be enlightening and reassuring as you can see the progress you have made right there on the page.

Most people who get stuck in the process of recovering from their divorce are stuck because they can't get past their anger toward their former spouse, whether they initiated the divorce or were surprised when their spouse filed on them. Small groups are the best forum for discussing the factors that feed and maintain anger, and recognizing the incredible damage that chronic anger does to the angry person in new relationships, as well as other topics like health, risks of substance abuse, and the inability to move on. Journaling is helpful, but a supportive small group is better, because relationships are healing.

Many divorce recovery programs are sponsored or hosted by churches or synagogues. Do not be put off by that. Most of these programs are not designed to evangelize or proselytize, but rather offered as a community service. The costs are usually minimal, and the programs run for a few weeks to a couple of months. Be on the lookout for a program near you. Most programs advertise online, in the newspaper, or on temporary signs placed next to busy streets when a new session is about to begin.

The bottom line on divorce recovery, with or without a divorce recovery program, is this: In order to heal and recover, you must be able to forgive your spouse.

This article has been adapted and used with permission from the book When All Else Fails: Minimizing the Damage Before, During, and After Divorce, by Kevin Karlson.



Kevin Karlson, J.D., Ph.D., is a consultant, coach, and divorce litigation expert. After 25 years of experience in civil, family, and professional malpractice liti-

gation, he now works as a leadership coach and consultant to lawyers and business leaders. He writes a blog for family lawyers and their clients. His website is: positivedivorce4u.blogspot.ca.

What do you think about a separation? I'm leaving. This is what I need to do for me. I think it is the best thing for both of us at this time. I need some time and space to sort out my feelings about our relationship.

STEPS TO DELIVERING UNCOMFORTABLE COMMUNICATIONS

PURPOSE: To allow both parties to feel complete and bring the relationship into present time. so that each is free to choose to have the relationship in the present form, or a new form, or not at all. You may repeat steps if necessary to better facilitate the process.


BEFORE COMMUNICATION

- 1. Clean the emotional slate of feelings such as: judgment/guilt, fear, pride,
 - a. Responsibly express and release feelings with a confidant or in your journal before talking with the per-
 - b. Write forgiveness is for the other person or for your own specific behavior; (whatever you are able to forgive at this time; the more you can forgive, the more the communication can be delivered from a loving, present time place).
- 2. Review all the above steps outlined here for the communication.
- 3. Review what you want to communicate, and assess the time it may take for the process.

DURING COMMUNICATION

- 1. Tell the person:
 - a. You want to deliver a communication.
 - b. How much time you desire.
 - c. Ask: "Is this a good time?" If not, see "d."
 - d. Set up mutually agreed upon time.
- 2. Tell them your greatest fears about delivering the communication.
- 3. Tell them what you want from them ideally during the communication.
- 4. Tell them the whole truth, and deliver your communication from a loving place until you feel complete.
- 5. Hear their response without interrupting. Acknowledge their position and whatever response they give. It may not be your ideal, but it is their truth.

years to rectify my behavior. After making amends to my former husband at several junctures, showing kindness to him in words and deeds, our relationship is again based on trust and friendship. But to be honest, while leaving my marriage, I often deliberately hurt his feelings; I was not tactful when telling him I was leaving; I was greedy about what I wanted from the house, and I left him with the responsibility for our son, and the upkeep of our large home. In other words, I behaved selfishly. This doesn't mean I should have taken full responsibility for our marital problems, nor that I should have stayed in the marriage. His treatment of me, especially his absence and neglect, in part, caused me to be cruel out of anger and retaliation. However, I wish I could have been more aware of the effect of my actions and words on everyone. You, hopefully, can learn from these mistakes.



This article was excerpted and edited with permission from the book Conscious Divorce: Ending a Marriage with Integrity by Susan Allison, Ph. D, published by Three

Rivers Press 2001. Dr. Susan has a Ph.D. in Transpersonal Psychology and a private practice with individuals and groups to bring about healing, using traditional therapies, hypnosis, process therapy, shamanic journey, and energy medicine. Learn more at www.empoweredhealer.com.

More Related Article

Contemplating Divorce: Separation

This article explores the three main reasons why couples separate. www.divorcemag.com/articles/ Considering-Divorce/separation. html

likely that you don't know the divorce laws or the proper procedures inside out. This makes the whole process more time-consuming, expensive, and difficult to resolve. An experienced lawyer will have negotiated with many other divorce lawyers and know how to deal with them. Often their strategies change when they know who your spouse has hired as their lawyer. The same can be said about the judge assigned to your case. A smart lawyer will present their information in the way the judge prefers to receive it. The likelihood of you knowing the preference of the judge is very low.

There are many reasons you should consider hiring a family lawyer when going through a divorce. However, the number one reason is experience. Family lawyers have firsthand knowledge and experience (not to mention years of schooling) in law, as well as the negotiation and settlement tactics necessary to make sure your divorce is resolved as quickly and cleanly as possible.

Evan Yeong is a staff writer for Divorce Magazine.

More Related Articles

How to Work with Your Divorce Lawver

Your partnership can have an enormous effect on your divorce and how much you'll spend on legal fees.

www.divorcemag.com/articles/ Divorce_Laywers/how-to-workwith-divorce-lawyers.html

Selecting Your Professional Divorce Team

A guide to choosing the best possible advisors to support you during a divorce.

www.divorcemag.com/articles/ Divorce Lawyers/selectingprofessional-divorce-team.html

Join Your Divorce Community

side from getting expert advice, there are times you may want to connect with real people who are going through their own divorce or have gone through a divorce. You may simply want to vent, ask some questions, get some support, share your thoughts, insights, tips or even inspire othersthrough your own divorce story. If this sounds like you, join the Divorce Magazine Community online, where you'll connect with divorcing people 24/7 through the following:











Divorce Blog

www.BlogsOnDivorce.com This blog features a wide range of bloggers who are seasoned divorce professionals, including divorce lawyers, therapists, and financial advisors, Read and comment on their posts written with expert opinions.

Divorce Magazine on Facebook

www.facebook.com/divorcemagazine Join us on facebook where you will get daily posting from Divorce Magazine and be introduced to useful articles and engage in conversations from other divorcing people and divorce professionals.

Divorce Magazine on Twitter

www.twitter.com/divorcemagazine Follow Divorce Magazine on Twitter and get the latest news on divorce and read inspirational quotes that will help you through this difficult transition.

Marriage and Separation

www.MarriageAndSeparation.com A one of a kind social network where married, separated, and recently single people support and inspire one another to thrive! A place for you to find divorce professionals coming together and sharing their answers and experiences.